
HEATING CABLE

DL Integrated **Temperature Controls**

- Line or Ambient Sensing **Thermostats**
- · ElectroMechanical Control
- · Rugged, Corrosion Resistant Construction
- · NEMA 4X Design with Corrosion and Weather Resistant Ryton® Construction
- Ambient Sensing
 - · 120 480 Vac
 - 0 225°F Temp. Rating
 - 9/16" OD x 4" SS Probe
 - Ordinary & Hazardous Area (Div. 2) Approvals
- **Bulb & Capillary**
- · 120 480 Vac
- 0 400°F Setpoint Range
- 1/4" OD x 7-1/4" SS Bulb and 3 Ft. Capillary
- **Ordinary & Hazardous Area** (Div. 2) Approvals









Description

The DL Series Single Point On/Off Temperature Controls from Chromalox represent the state of the art in heat tracing and are available in five models to handle a broad range of applications. Models include two ambient sensing thermostats, two line sensing thermostats and a line sensing solid state controller. These high-quality models combine temperature control and power connection in a convenient, easy to use and economical package.

Applications

- · Hydrocarbon and Chemical **Product Piping**
- Process Temperature Maintenance
- · Fluid Flow and Viscosity Maintenance
- Freeze Protection

Features

- · Integrated Controls and Power Connections reduce installation hardware
- · Molded of Durable Plastic Material (Rvton® PPS)1
- · High Service Temperature
- · Corrosion Resistant
- · Thermal Stability
- Non-Flammability
- · High Strength and Rigidity

- · Stainless Steel Sensor Sheath
- · Hermetically Sealed Switches on EP models permit control in Div. 2 hazardous areas
- · Stainless Steel Hardware to ensure the integrity of the system
- Cable Terminations inside enclosure reduce installation time and cost
- · Liquid Tight Design prevents moisture from reaching the electrical connections. All models are rated NEMA 4X.

Approvals²

UL, CSA, FM is carried by most models, consult specific product information.

UL Listed for ordinary areas

CSA Certified for ordinary and:

- Class I, Div. 2, Groups A, B, C, D
- · Class II, Div. 2, Groups E, F, G

FM Approved for ordinary and:

- · Class I, Div. 2, Groups B, C, D
- · Class II, Div. 2, Groups E, F
- · Class III, Div. 2 Areas.

- 1. Ryton®, is a registered trade name of Phillips Chemical Company.
- 2. Depends on specific model and cable applied.



HEATING CABLE

DL

Integrated **Temperature** Controls (cont'd.)

RTBC & RTBC-EP Bulb & Capillary

RTBC is a line-sensing thermostat which is generally used for process temperature maintenance applications in ordinary (non-hazardous) areas. The thermostat is mounted within the enclosure and the capillary is brought out through one of the openings in the bottom of the box. This design provides extra protection for the capillary, especially when the control is mounted on a pipe, for heat tracing applications. The three foot long stainless steel capillary provides good flexibility in mounting locations.

RTBC-EP is a modified version of the RTBC which utilizes a hermetically sealed switch. Since this switch has no arcing contacts it can be used in Division 2 Hazardous Areas.

Specifications

Temp. Setpoint Range — 0 to 400°F (-18 to 200°C) for RTBC, RTBC-EP

Microswitch® Rating — 22 Amps SPDT for RTBC; 11 Amps, RTBC-EP

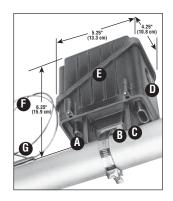
Minor Scale Division — 10°F (5.6°C)


Max. Sensor Exposure Temp. — 450°F (230°C)

Sensor Dimensions — 1/4" (6.4mm) OD x 7-1/4" (18.4cm) L Bulb, 3' (1m) Capillary

Operating Ambient Temp. Range — -40°F to 160°F (-40 to 71°C)

Factory Preset and Calibrated — 200°F (93°C) for RTBC, RTBC-EP





Construction

- A Strategically placed cable entries allow maximum flexibility for insulation (Heating cable cut away for clarity).
- B Stainless steel tiedown support provides positive attachment to pipes.1
- Heavy duty support legs give stable pipe mounting and provide conduit clearance for applications with up to three inches of insulation.
- Opening for 3/4" (20 mm) conduit hub.¹
- Oblique sided box and cover allow easy access for wiring.
- Stainless steel capillary (3 ft/1m long).
- Stainless steel sensing bulb.
- Cable grommets provide water-tight seal between base, box, cable and capillary. Use GRSR with all self-regulating cables. Use GRCW with constant wattage cables. One of each grommet included in kit. See table below for spare grommets.
- Three position terminal block for easy wiring.
- Power wiring entry. Conduit hub not included.1
- Gasket provides water-tight seal between box and lid. It is affixed to the lid and captures the mounting hardware.
- Thermostat mounting bracket.
- Setpoint adjustment knob.
- Thermostat switch.
- Stainless steel sensing bulb.

Note 1 — Refer to DL & EL General Application Accessories at the end of this section.

Spare Grommets

PCN

GRS	RTD/Capillary type	385000
GR0	Blank	385019
GRSR	Self-regulating cable type	389714
GRCW	Constant wattage cable type	389722

Ordering Information — RTBC

	Model	PCN	Switch Rating (Amps/Volts)	Max. Continuous Exposure Temp.		Max. Intermittent Exposure Temp.		Wt.	
				°F	°C	°F	°C	(Lbs.)	
>	RTBC	389600	22A @ 120 - 480	400	200	500	260	2	
	RTBC-EP	389618	11A @ 120 - 250	400	200	500	260	2	
Stock Status: S = stock NS = non-stock To Order—Specify model, PCN and quantity.									